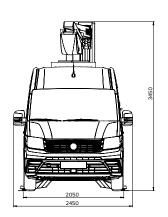
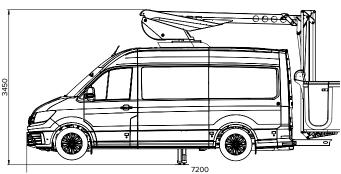
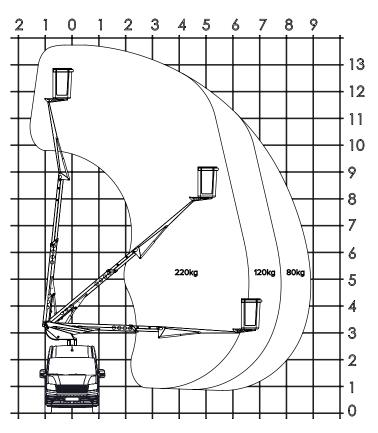




MOUNTED ON A VW CRAFTER 3.5T SWB H2 FWD.











8.9m





FEATURES

- *E-Drive* our self-charging hybrid electric system
- CAN bus control system with remote connectivity
- 'Fit and forget' bushes no greasing required
- Operator feedback for fault diagnostics
- Ergonomic curved basket for greater space
- Insulated harness anchors for low voltage protection
- Auxiliary electric power pack in case of main pump failure
- Ground controller with 5m of wander lead.

Aldercote Ltd.

... Other options available on request.

Max. lateral outreach 220kg	6.7m
Max. lateral outreach 120kg	7.8m
Max. lateral outreach 80kg	8.9m
Tail swing	Inside vehicle mirrors
Control type	Digital
Gross payload Indicative of standard platform, no options	390kg
Net payload Indicative of 2 persons in vehicle	230kg



